
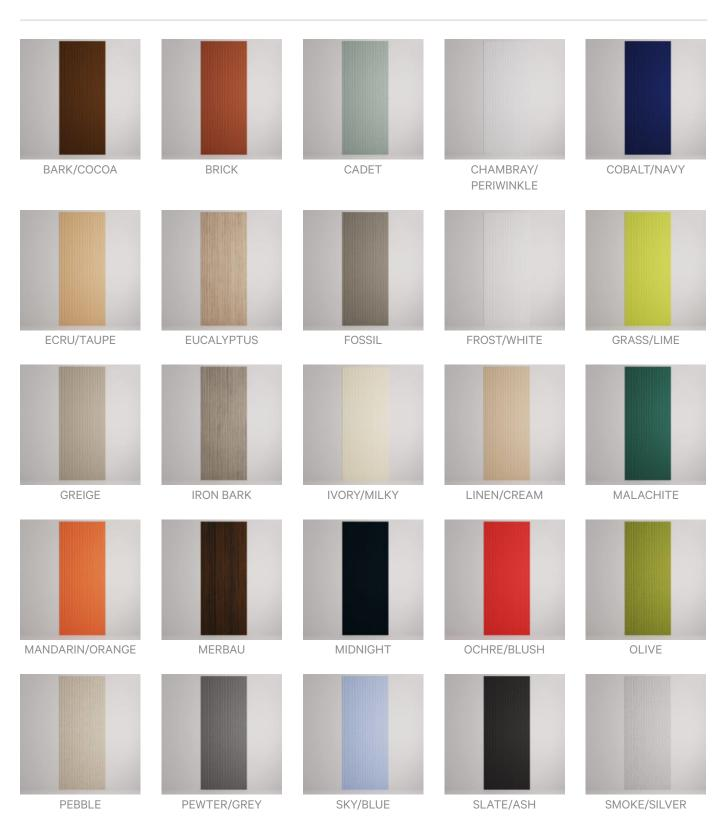
Acoustics » Acoustic Panels



Brand: Zintra



Acoustics » Acoustic Panels







Acoustics » Acoustic Panels








SUNSHINE/YELLOW



TAR/BLACK

Acoustics » Acoustic Panels



Zintra Embossed adds a sense of luxury to acoustics and warmth to cold, hard spaces. Corduroy brings a vertical pattern in a range of 28 colours.

Absorbs Noise

- Bleach Cleanable
- Environmentally Friendly

- Extended Warranty
- Solution Dyed Yarns

Description

Zintra Embossed adds a luxurious feel to Zintra™s extensive range of acoustic solutions.

Ideal for spaces that not only need noise absorption, but also a sumptuous design element only possible through tactile, three-dimensional surfaces.

Zintra's heather adds warmth to what can often be cold, hard spaces, while consistent patterns progressively match across sheets so there is a seamless design that's easy to install as either large panels or ceilings tiles.

Zintra Embossed Features:

- Suitable for wall cladding or ceilings Designed for easy north/south and east/ west pattern matching
- 108" (2745mm) sheet size allows join-free floor-to-ceiling and easy fitout
- Available in 24 colours and 4 wood effects <u>Download the complete Zintra</u> <u>Embossed brochure</u>

Dimensions

Wall Panels - 2745mm x 1037mm Ceiling Tiles - 594mm x 594mm



Acoustics » Acoustic Panels

Composition	Zintra Acoustic Panel - 100% Solution Dyed (Colour Through) Polyester. 2.3 kg/m ²
Finishes	Zintra Panel - Matt. Check out the Zintra 12mm colour range in the DOWNLOADS
Environmental Info	Easily recycled through standard recycling channels
Fire Rating	Tested in accordance with AS ISO 9705 2003 for the purpose of determining the Group Number classification required by the Building Code of Australia for the control of fire spread on interior wall and ceiling linings.
	Classification - Group 1 Specific Extinction - Less than 250m²/kg
Warranty	5-year warranty. Visit baresque.com.au/warranty for complete details.
Lead Time	• 2-3 weeks.
	Additonal 1-week for Western Australia.
Suggested Installation	Walls - adhere to substrate using contact adhesive or Liquid Nails.
	Ceilings - lay tiles into ceiling grid.
Fabrication Techniques	Stanley knife and straight edge
How to Specify	1. Design
	2. Colour
	3. Wall Panel or Ceiling Tile
Care Instructions	Vacuum to remove dust.
	Dab Zintra with a damp clean cloth and mild solution of liquid detergent and warm water. Repeat using only clean water, then pat dry with a lint free cloth.
	For difficult stains, use a solution of household bleach (10% bleach / 90% water). To remove the bleach, repeat using a clean, water dampened cloth, then pat dry.
	Always test in an inconspicuous area first and if you don't see the expected results, contact us.



Acoustics » Acoustic Panels

Customisable The Zintra Acoustic Solutions range is customisable to your project. Please get in

touch with your local contact for details.

Additional Comments Indoor only. Ceiling Tiles available in a set of 8 Zintra Embossed is only suitable for

single sided applications.

